

# IoT Security Checklist Illustration Diagram

JPCERT Coordination Center June 27, 2019



# Contents

No. I-1 User management: Account lockout mechanism	1
No. I-2 User management: Option to force-expire accounts not used for a certain period of time	2
No. I-3 User management: Function for ensuring password strength	3
No. I-4 User management: Password security options (two-factor authentication, etc.)	2
No. I-5 User management: Permission management for accounts used to launch services and processes	5
No. I-6 User management: Shared user account	6
No. I-7 User management: Assignment of appropriate permissions to administrative users	7
No. I-8 User management: Function for assigning permissions to general users	8
No. I-9 User management: Authorization control function	6
No. I-10 User management: Service linkage	10
No. II-1 Software management: Web application firewall	11
No. II-2 Software management: Firewall function included with the product	12
No. II-3 Software management: Software version	13
No. II-4 Software management: Anti-virus function	14
No. II-5 Software management: Improper data processing	15
No. II-6 Software management: Data traffic	16
No. III-1 Security management: Log management function	17
No. III-2 Security management: Session management (Cookie settings)	18
No. III-3 Security management: Session management (URL rewriting)	19
No. III-4 Security management: Session management (Issuance of session ID when logging in and processing important confirmation)	20
No. III-5 Security management: Security measures against client data manipulation	21
No. III-6 Security management: Security measures against system data manipulation	22



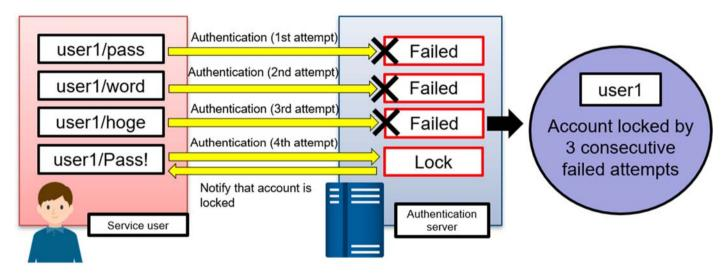
No. III-7 Security management: Cloud interface and network vulnerabilities (API interface, cloud-based web interface, etc.)	23
No. III-8 Security management: Vulnerability of XSS, SQLi, and CSRF	24
No. III-9 Security management: Web application SSL certificate	25
No. IV-1 Access control: Access by uncontrolled physical means	
No. IV-2 Access control: Default ports for remote access	27
No. IV-3 Access control: Wireless communication security (encryption method)	28
No. IV-4 Access control: Wireless communication security (WPS)	29
No. V-1 Unauthorized connection: Restriction of network ports	
No. V-2 Unauthorized connection: UPnP	31
No. VI-1 Encryption: Data encryption function	
No. VI-2 Encryption: Communication encryption function	33
No. VI-3 Encryption: Encryption method	34
No. VI-4 Encryption: Certificate update function	35
No. VII-1 System settings: Function for checking the status of sensor operation	
No. VII-2 System settings: Log security management	37
No. VIII-1 Notification: Alert and notification function for security events (irregular state, etc.)	38
No. VIII-2 Notification: Alert and notification function for security events (authentication failure, expired certificate, etc.)	39



### No. I-1 User management: Account lockout mechanism

Purpose of this item: Prevent improper operation of the device by a third party

Scope: Sensor, Aggregator, eUtility, Decision Trigger



#### User:

Check available account lockout settings, and check that the account is locked as configured

### Developer:

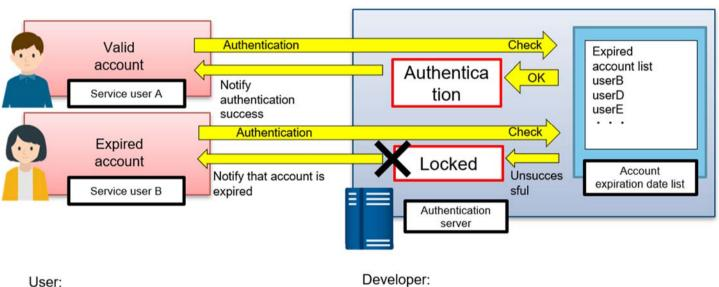
Provide a function for locking the account and preventing login when evidence of multiple consecutive login failures beyond a designated number of times, multiple logins, or other suspicious activities are found



### No. I-2 User management: Option to force-expire accounts not used for a certain period of time

Purpose of this item: Prevent login from accounts not used for a certain period of time

Scope: Aggregator, eUtility, Decision Trigger



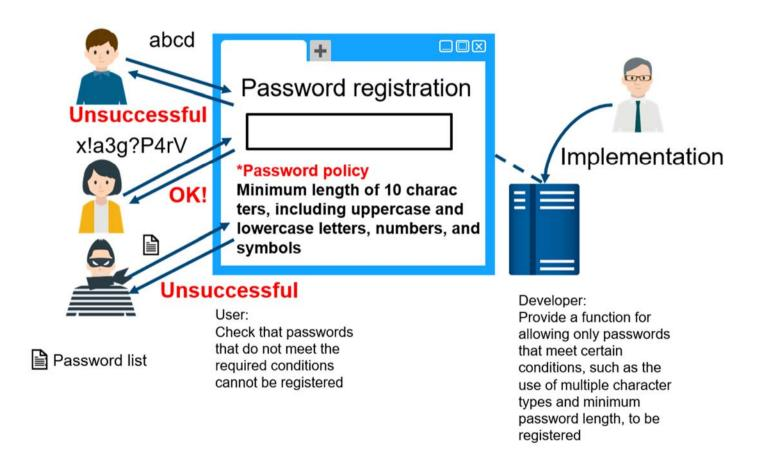
Check that accounts expire at the end of the expiration period

Provide a function for locking an account that has elapsed a set expiration period



### No. I-3 User management: Function for ensuring password strength

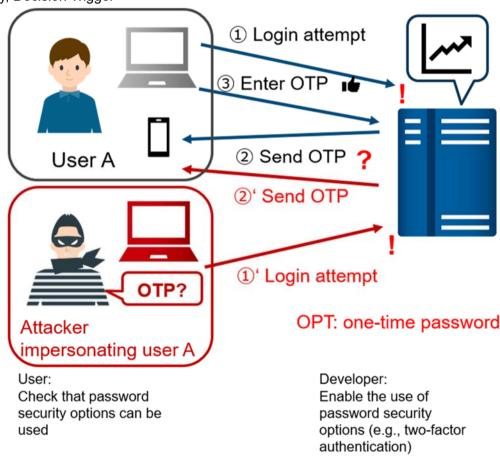
Purpose of this item: Prevent unauthorized login by brute force, dictionary, and other attacks Scope: Aggregator, eUtility, Decision Trigger





### No. I-4 User management: Password security options (two-factor authentication, etc.)

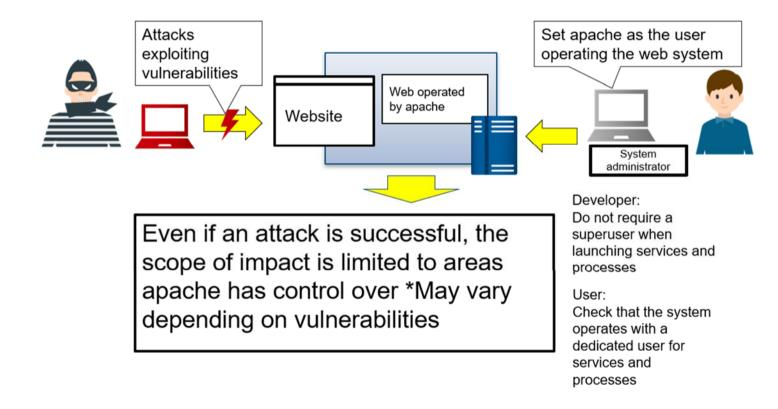
Purpose of this item: Make it difficult for a third party to log in to the system





#### No. I-5 User management: Permission management for accounts used to launch services and processes

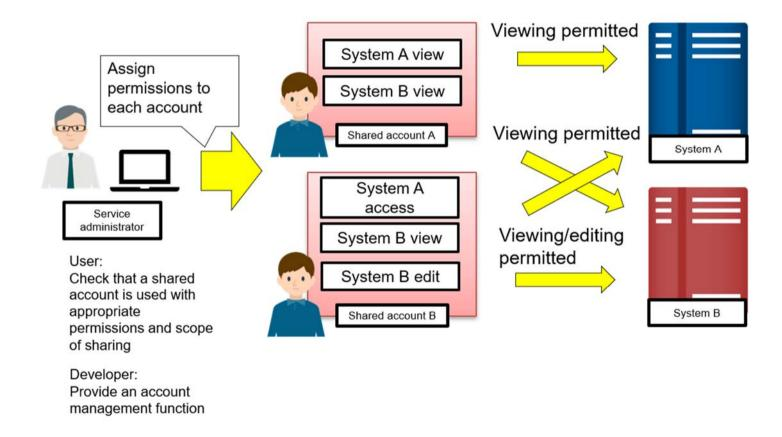
Purpose of this item: Restrict permissions for launching services and processes by account, and keep the scope of impact when an incident occurs to within services and processes





# No. I-6 User management: Shared user account

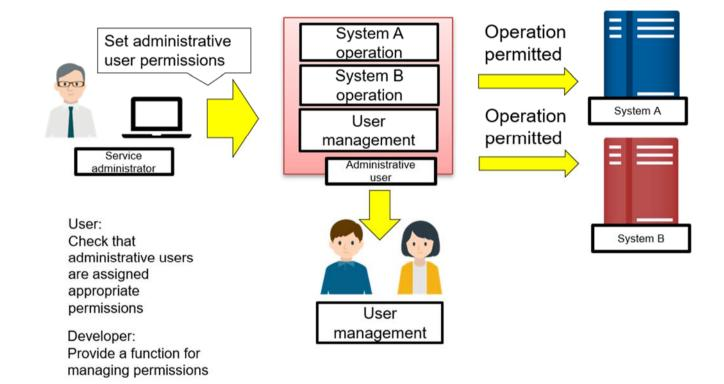
Purpose of this item: Enable the assignment of appropriate permissions according to use





### No. I-7 User management: Assignment of appropriate permissions to administrative users

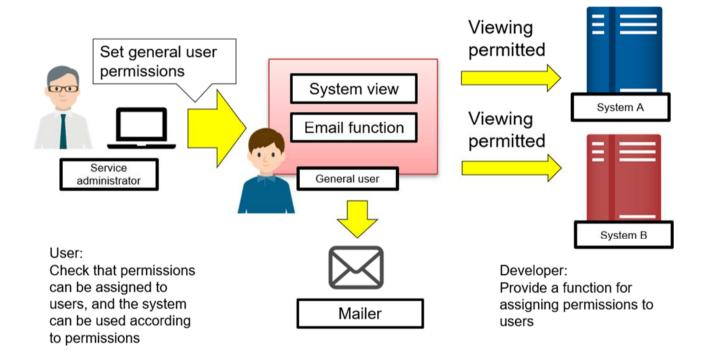
Purpose of this item: Enable administrative users to use necessary permissions





### No. I-8 User management: Function for assigning permissions to general users

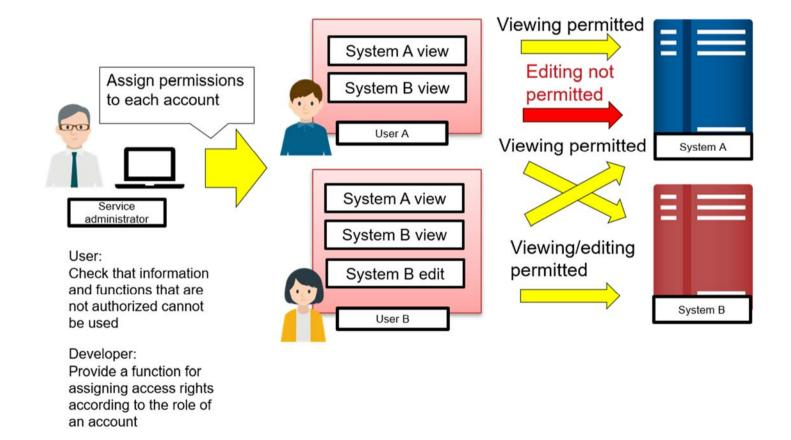
Purpose of this item: Enable users to use only necessary permissions





### No. I-9 User management: Authorization control function

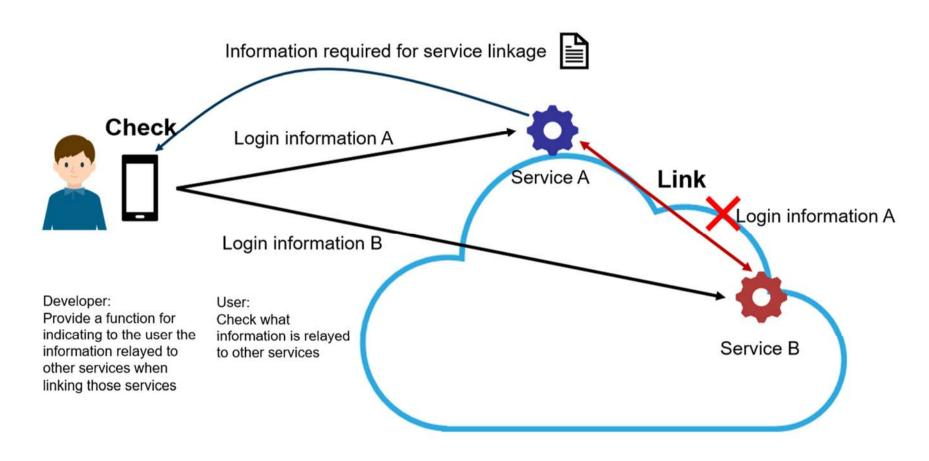
Purpose of this item: Enable the assignment of access rights according to roles





### No. I-10 User management: Service linkage

Purpose of this item: Ensure login information is not relayed to other services more than necessary Scope: Aggregator, eUtility, Decision Trigger

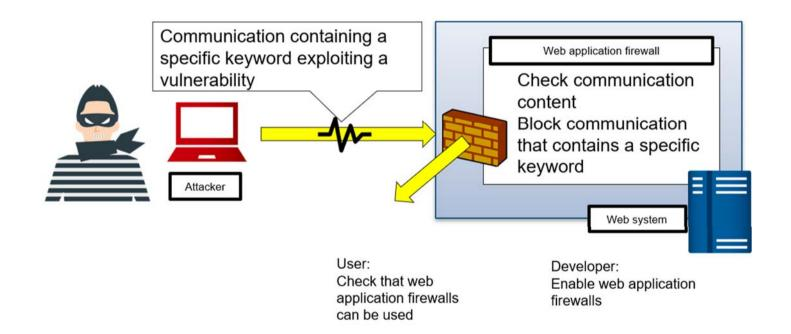




# No. II-1 Software management: Web application firewall

Purpose of this item: Enable the use of web application firewalls

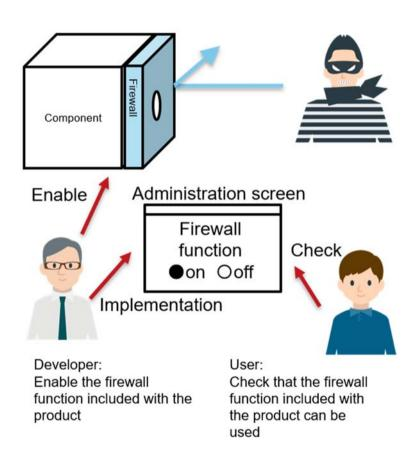
Scope: eUtility, Decision Trigger





# No. II-2 Software management: Firewall function included with the product

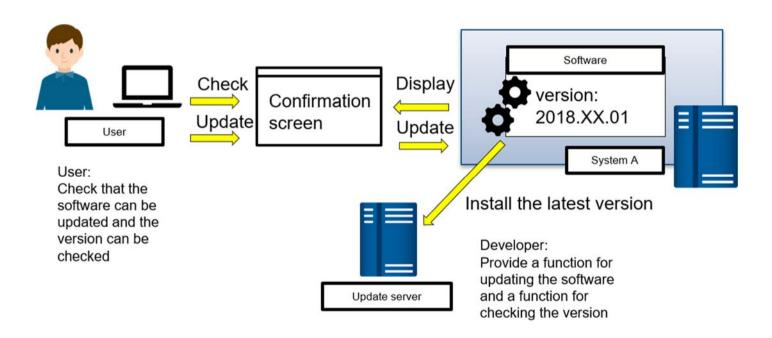
Purpose of this item: Use the firewall function included with the product to increase security Scope: Aggregator, eUtility, Decision Trigger





# No. II-3 Software management: Software version

Purpose of this item: Use the software version that addresses vulnerabilities, bugs, and other issues to ensure security Scope: Aggregator, eUtility, Decision Trigger

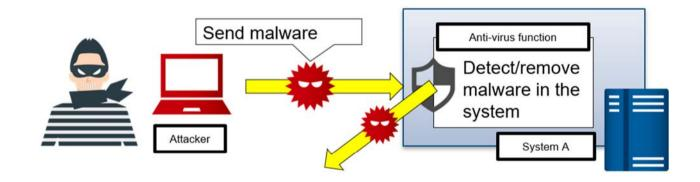




# No. II-4 Software management: Anti-virus function

Purpose of this item: Use the anti-virus function included with the product to increase security

Scope: Aggregator, eUtility, Decision Trigger



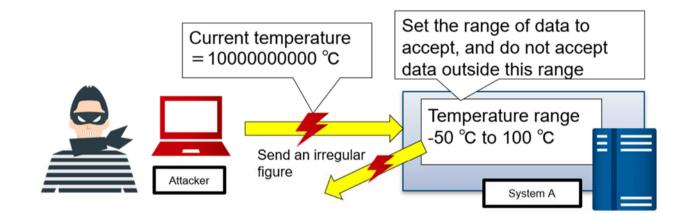
Developer: Enable the use of the anti-virus function included with the product User: Check that the antivirus function included with the product can be used



# No. II-5 Software management: Improper data processing

Purpose of this item: Prevent unintended system operations

Scope: Aggregator, eUtility, Decision Trigger

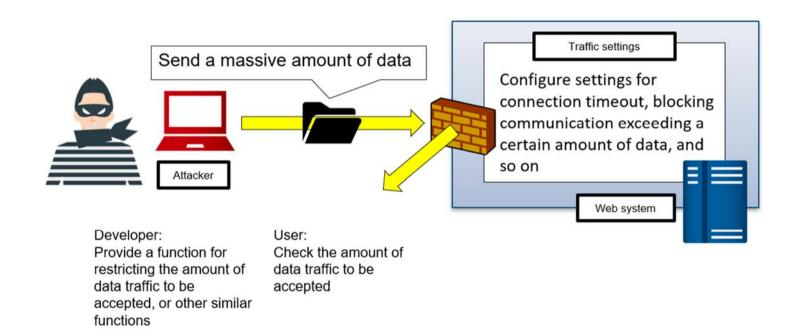


Developer: Provide a function for restricting data to be accepted



# No. II-6 Software management: Data traffic

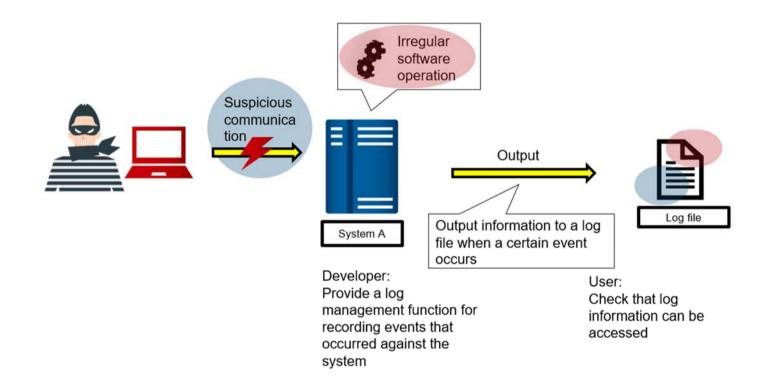
Purpose of this item: Take DDoS and other attacks into consideration in designing the amount of data traffic handled by the system Scope: Aggregator, Communication Channel, eUtility, Decision Trigger





# No. III-1 Security management: Log management function

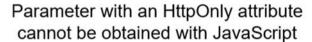
Purpose of this item: Save logs so that the situation can be assessed in the event of an incident or otherwise when needed Scope: Aggregator, eUtility, Decision Trigger






### No. III-2 Security management: Session management (Cookie settings)

Purpose of this item: When the system uses cookies, provide appropriate attributes Scope: Aggregator, eUtility, Decision Trigger





#### User:

Check that the Secure and HttpOnly attributes are set to the appropriate values of cookies

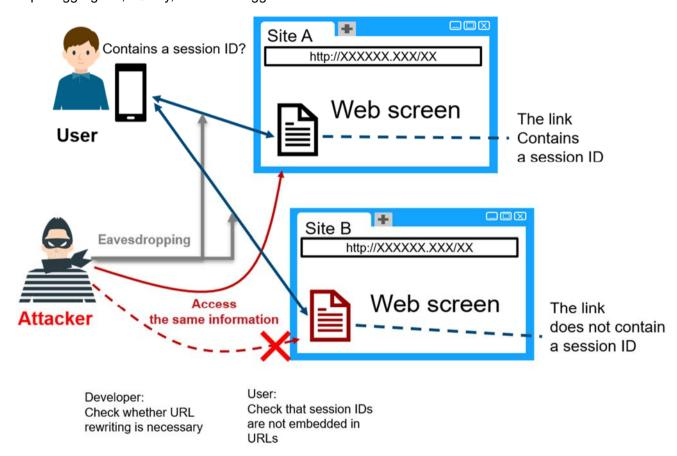
# Developer:

Set the Secure and HttpOnly attributes to the appropriate values of cookies



### No. III-3 Security management: Session management (URL rewriting)

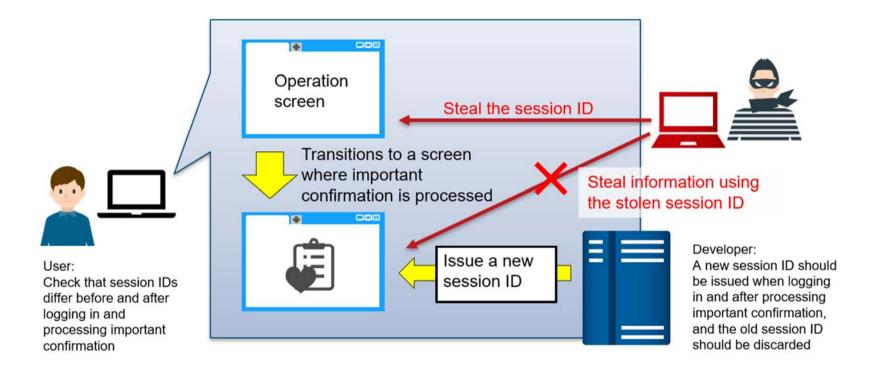
Purpose of this item: Ensure session IDs are not leaked due to unnecessary URL rewriting Scope: Aggregator, eUtility, Decision Trigger





# No. III-4 Security management: Session management (Issuance of session ID when logging in and processing important confirmation)

Purpose of this item: Reduce the risk of confidential information getting stolen through the theft of session information Scope: Aggregator, eUtility, Decision Trigger

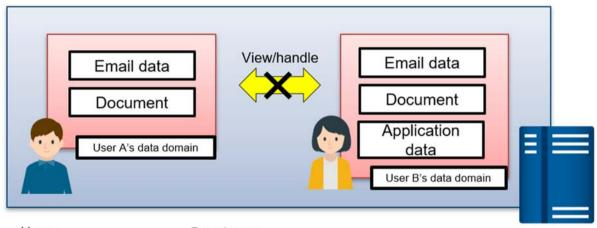




### No. III-5 Security management: Security measures against client data manipulation

Purpose of this item: Prevent the data of other accounts from being viewed and manipulated

Scope: Aggregator, eUtility, Decision Trigger



User:

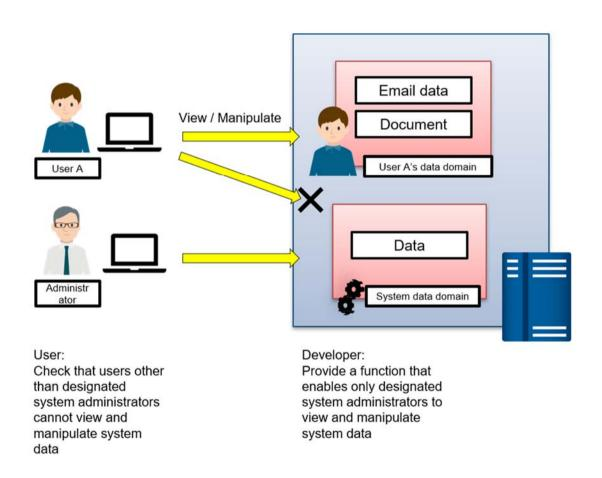
Check that the data of other accounts cannot be viewed and manipulated

Developer:
Provide a data
management function for
each account



### No. III-6 Security management: Security measures against system data manipulation

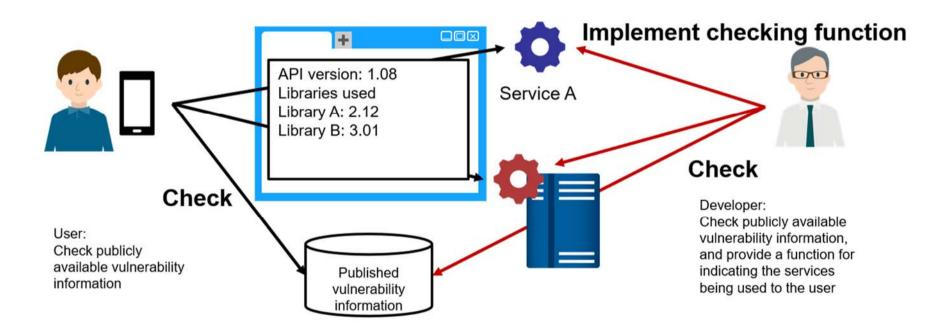
Purpose of this item: Allow system data to be viewed and manipulated only by limited users Scope: Aggregator, eUtility, Decision Trigger





# No. III-7 Security management: Cloud interface and network vulnerabilities (API interface, cloud-based web interface, etc.)

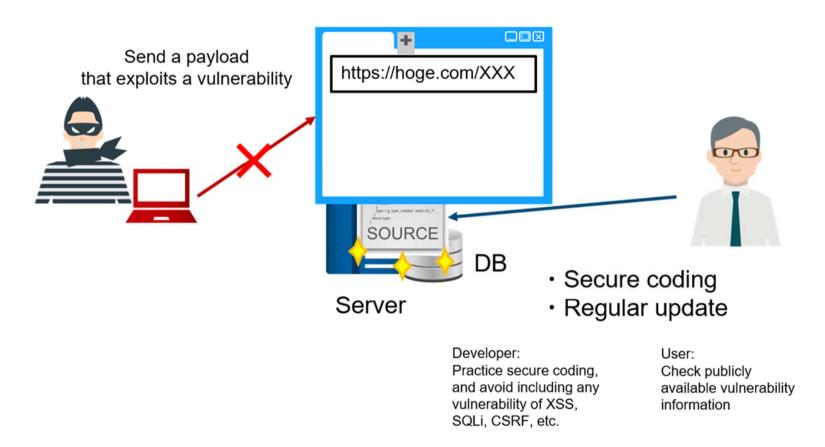
Purpose of this item: Check that no known cloud interface and network vulnerabilities exist in the system Scope: eUtility, Decision Trigger





### No. III-8 Security management: Vulnerability of XSS, SQLi, and CSRF

Purpose of this item: Check that no known vulnerability of XSS, SQLi, CSRF, etc. exists in the system being used Scope: eUtility, Decision Trigger

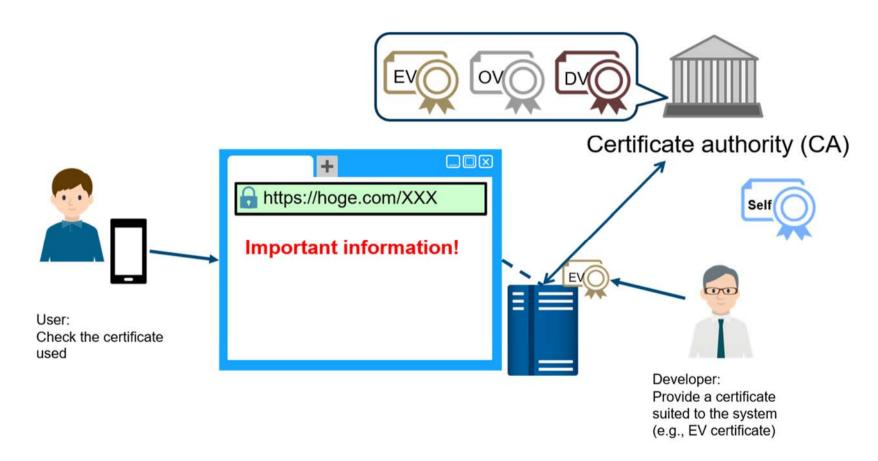




# No. III-9 Security management: Web application SSL certificate

Purpose of this item: Implement an SSL certificate in a manner suited to one's own system

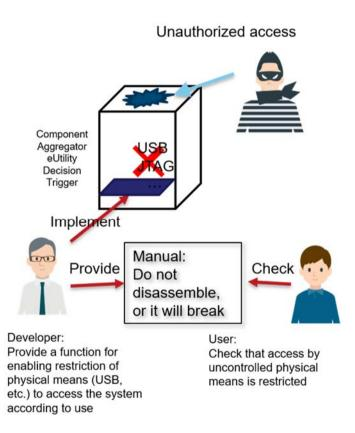
Scope: eUtility, Decision Trigger





### No. IV-1 Access control: Access by uncontrolled physical means

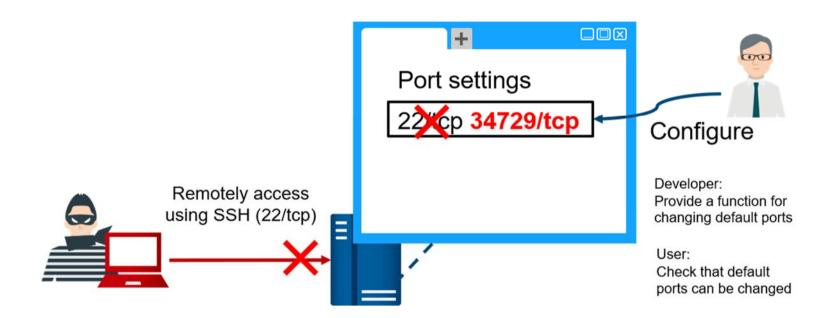
Purpose of this item: Prevent system access by uncontrolled physical means





### No. IV-2 Access control: Default ports for remote access

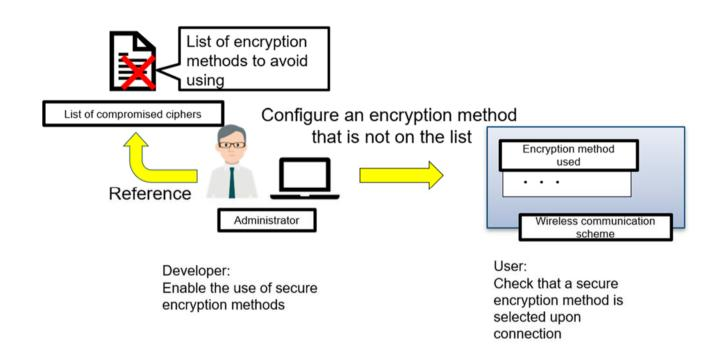
Purpose of this item: Prevent attacks targeting default ports for remote access functions





### No. IV-3 Access control: Wireless communication security (encryption method)

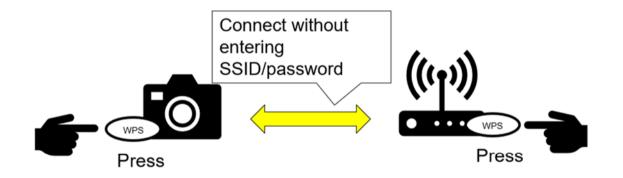
Purpose of this item: Use a secure encryption method to prevent the stealing of communicated content using vulnerabilities Scope: Aggregator, Communication Channel, eUtility, Decision Trigger





### No. IV-4 Access control: Wireless communication security (WPS)

Purpose of this item: Prevent compromising security due to errors in wireless settings Scope: Aggregator, Communication Channel, eUtility, Decision Trigger

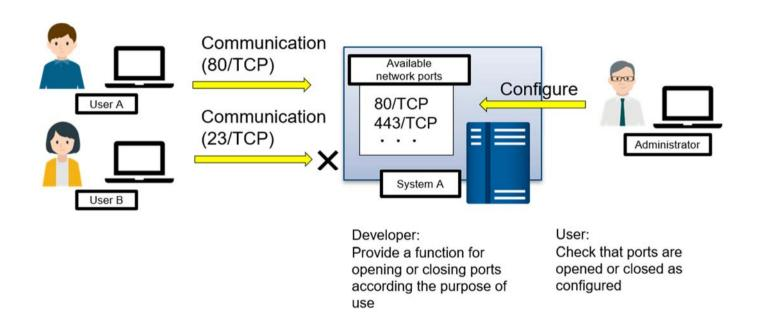


Developer: Consider security when providing a WPS function (e.g., MAC address filtering) User: Check that WPS functions properly



### No. V-1 Unauthorized connection: Restriction of network ports

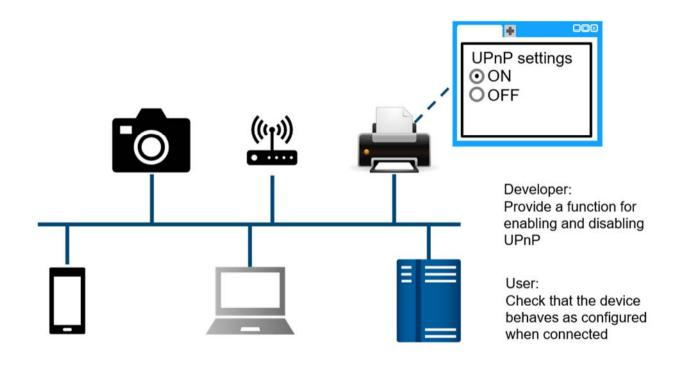
Purpose of this item: Make only appropriate ports available according to the anticipated use





### No. V-2 Unauthorized connection: UPnP

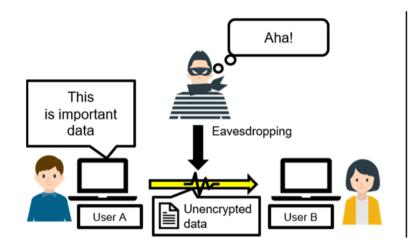
Purpose of this item: Make UPnP available on devices anticipated to be used

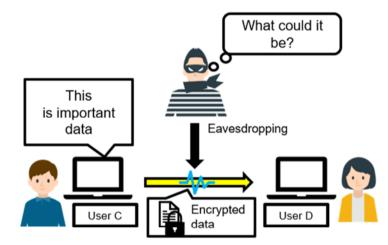




### No. VI-1 Encryption: Data encryption function

Purpose of this item: Prevent sending data in plain text and allowing communications to be eavesdropped Scope: Aggregator, Communication Channel, eUtility, Decision Trigger



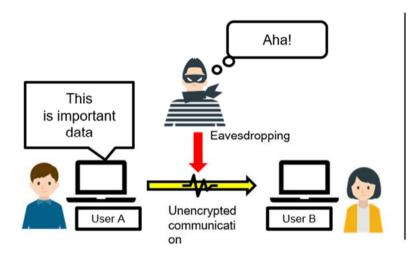


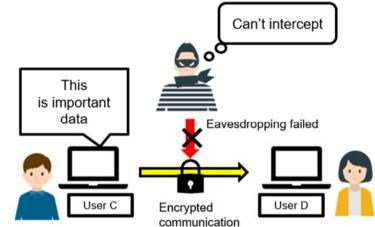
Developer: Provide a function for encrypting individual data User: Check that a data encryption function is available



### No. VI-2 Encryption: Communication encryption function

Purpose of this item: Prevent sending data in plain text and allowing communications to be eavesdropped Scope: Aggregator, Communication Channel, eUtility, Decision Trigger





Developer:
Provide a function for
performing encrypted
communication using
SSL/TLS, etc. between
the devices that make up
the system

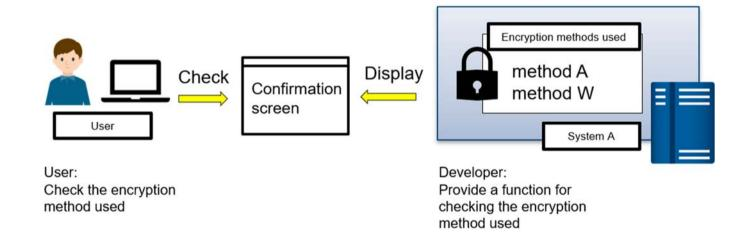
User: Check that encrypted communication can be used



# No. VI-3 Encryption: Encryption method

Purpose of this item: Enable checking the encryption method used

Scope: Aggregator, Communication Channel, eUtility, Decision Trigger

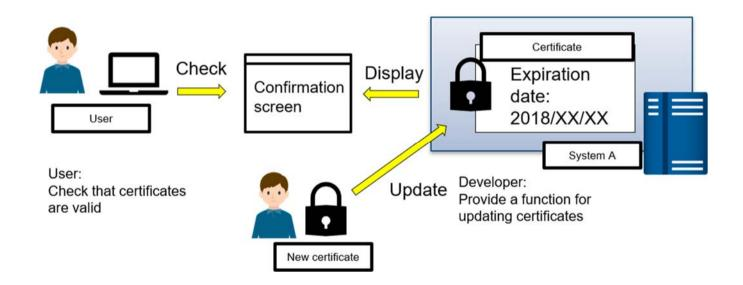




# No. VI-4 Encryption: Certificate update function

Purpose of this item: Ensure certificates do not expire

Scope: Aggregator, Communication Channel, eUtility, Decision Trigger

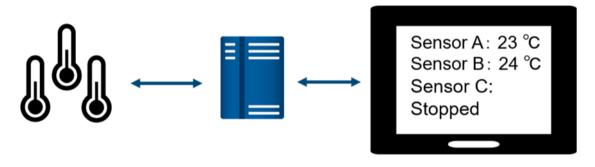




### No. VII-1 System settings: Function for checking the status of sensor operation

Purpose of this item: Enable checking the status of operation

Scope: Sensor



Developer:
Provide a function for checking or notifying the current status of sensor operation

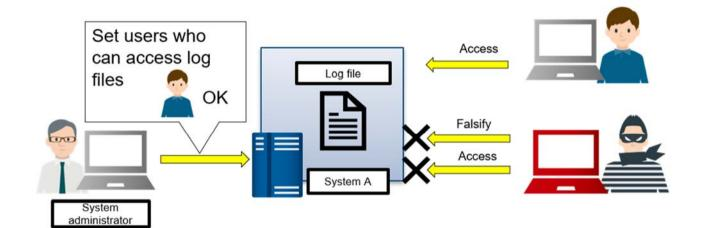
User: Check the status of sensor operation



### No. VII-2 System settings: Log security management

Purpose of this item: Prevent logs from being accessed or falsified by a third party

Scope: Aggregator, eUtility, Decision Trigger



User:

Check that users
without access
permissions cannot
access logs, and that
users who can access
logs cannot modify
them

Developer:
Provide a function for

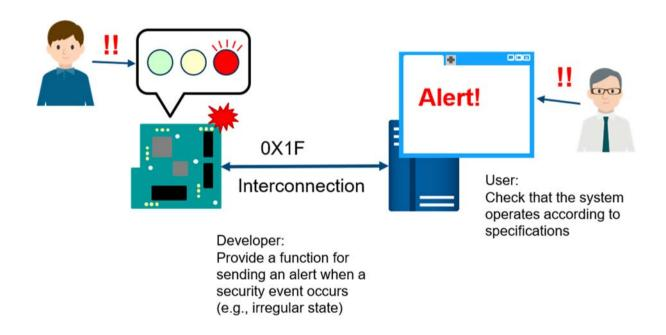
specifying users who can access logs and preventing falsification of their content



### No. VIII-1 Notification: Alert and notification function for security events (irregular state, etc.)

Purpose of this item: Enable rapid response when a security event occurs by sending an alert

Scope: Sensor





# No. VIII-2 Notification: Alert and notification function for security events (authentication failure, expired certificate, etc.)

Purpose of this item: Enable rapid response when a security event occurs by sending an alert Scope: Aggregator, eUtility, Decision Trigger



Developer:
Provide a function for sending an alert when a security event occurs (e.g., authentication failure, expired certificate)

User: Check that the system operates according to specifications



### Primitive (basic constituent unit of an IoT system) component :

Sensor	A function or device for measuring temperatures, acceleration, weight, sound,
	positions, etc.
Aggregator	A function or device for aggregating data captured by sensors
Communication Channel	A communication path or network for sending and receiving data
eUtility	An interface for viewing data and configuring settings
Decision Trigger	A function for calculating data and triggering an action based on the result

- If you would like to quote, reprint, or redistribute this document, please contact Public Relations (<a href="mailto:pr@jpcert.or.ip">pr@jpcert.or.ip</a>).
- JPCERT/CC assumes no responsibility for any loss or damage that may result from information contained in this document.
- Please note that fulfilling all items on this checklist does not guarantee conformity to any standard or international standard, or mean that IoT security measures are foolproof.